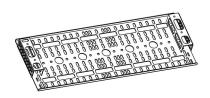
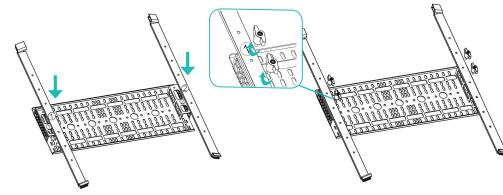
LUMIÉRE MONITOR MOUNT INSTALL INSTRUCTIONS

Assemble monitor mount



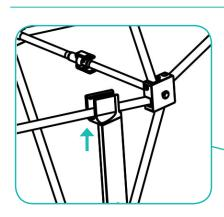
a. Place mounting plate face down.



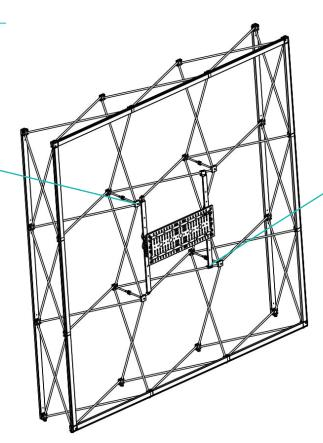
b. Place support struts in desired location on mount. (Match #'s on struts with mounting plate. Struts are also marked top & bottom)

c. Attach support struts with the supplied wing nuts.

Installation on frame



a. Slide top brackets onto X bars on frame.



b. Rest bottom brackets on bottom X bars on frame.